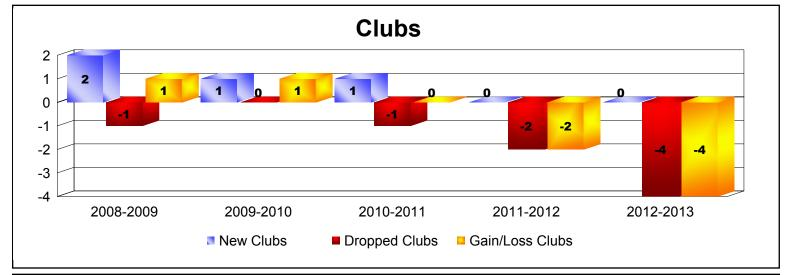
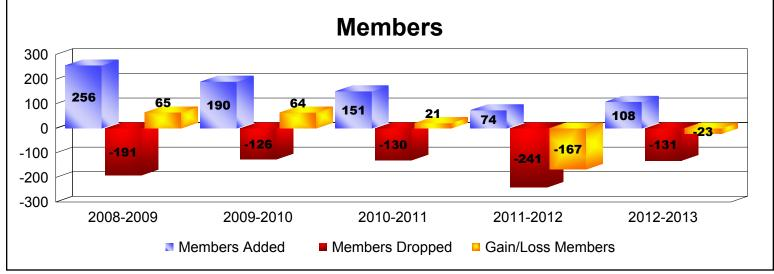
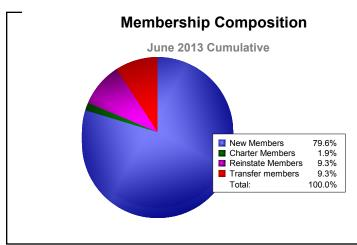
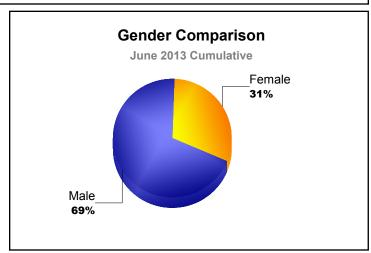
District 11 A1 As of June 2013 Cumulative

Year	New Clubs	Dropped Clubs	Gain/ Loss Clubs	New Members	Charter Members	Reinstate Members	Transfer Members	Total Member Added	Total Members Dropped	Gain/ Loss Members
2008-2009	2	-1	1	164	47	25	20	256	-191	65
2009-2010	1	0	1	151	26	8	5	190	-126	64
2010-2011	1	-1	0	108	29	10	4	151	-130	21
2011-2012	0	-2	-2	49	0	17	8	74	-241	-167
2012-2013	0	-4	-4	86	2	10	10	108	-131	-23
Average	1	-2	-1	112	21	14	9	156	-164	-8









MBR0065 Page 1 of 1 9/12/2013 11:17:12AM